


# REME HALO® by RGF® A Guardian Air Purification System New Advanced Environmental Air Treatment System



Thank you for purchasing the REME HALO® by RGF® Environmental Group, Inc.
We are confident this system will provide you with years of Fresh, Clean and Odor-Free Air!!!

NOTE: Please take time to read the attached assembly instructions.

All instructions and precautions should be adhered to while operating this system.

RGF<sup>®</sup> Environmental Group, Inc. Copyright © 2016

### The REME HALO® by RGF®

The REME HALO® by RGF® Environmental Group is designed to help eliminate sick building syndrome risks by reducing odors, air pollutants, VOCs (chemical odors), smoke, mold, bacteria and viruses. The HVAC REME™ units are easily mounted into existing air conditioning and heating system air ducts where most sick building problems start. When the HVAC system is in operation, the HVAC-REME HALO® Cell creates an Advanced Oxidation Process consisting of ionized hydro-peroxides, superoxide ions and hydroxide ions. All are friendly oxidizers. By friendly oxidizers, we mean oxidizers that revert back to oxygen and hydrogen after the oxidation of the pollutant. The REME HALO® now has additional zinc ions for improved surface treatment.

# Guardian Air REME HALO Advanced Oxidation Purifiers Air Handler Bacteria, Mold and Virus Figure 1



# REME HALO® CELL by RGF® IN COMMERCIAL PROPERTY.



The PHI Package Unit by RGF® is designed specifically for CAUTION NEVER LOOK PRESENTANT LIVE AND LIVE

Your kit contains; ந்த ந்தி அய்று cells, which will handle package products

- Guardian Air REMIGHALO to 12046 posite addressive packed mood netting plate
- Adhesive-backed/fold imbounding/finity.
- Four (4) mounting screws
- The Rapid Recovery Unit is ideal for duct cleaning, hotel and Instructions and warranty card motel rooms, suites and apartments. The RRU can be used to
- Caution UV in use decal rapidly and effectively treat many problem odor areas during
- 24 VAC transformally maintenance and cleaning operations.

NOTE: DO NOT USE (INPTIF POWER CORD AS JAMAGE FED uce PLOTS, AIURO BLEARTS, STORE), smoke mold, bacteria and viruses. The unit is easily mounted into air conditioning and heating system air ducts where most sick building problems start. When the HVAC system is in operation, the Commercial PHI Unit creates an Advanced Oxidation Process consisting of Hydro-peroxides, super oxide ions, super INSTALLATIO Nilly Shang Hydroxide ions. All are friendly oxidizers.

- 1. Determine the Meunting barational HVAC PHI Cell by RGF® is designed to eliminate sick building syndrome risks by reducing odors,
- To maximize thai effortisher, ૧૯૬૦ (દંપિક નિયા ઇપોએક) તેકાં કહિંગીની ઇવિટ પંકાં a recommended (ઋધિકાસપ્ટકા માનકો પાસે દ્વાના ઇપોએક) તેકાં કહિંગીની કે કહિંગીની કહિંગોની કહિ
- As drilling/cuttingeholes invactoristicates are using mit in teamman code to install the Guardian ને પ્રાંત પાંત્ર પાંત્ર પાંત્ર માને કર્યો કર્યા ક
- When locating the unit, always allow for positioning near a suitable power source
- Once a suitable location is determined, position the Guardian Air™ REME HALO® midway in your air duct. Make sure you have allowed enough room to accommodate the mounting plate when finalizing your mounting position.



Figure 3

• Using a 3" hole saw (or other suitable means), cut a 3" hole into the plenum / duct box AFTER the fan. Cutting into fiberboard is usually easier than metal, and can be done with a utility knife (Figure 3). Be sure you are drilling into the ductwork only and not penetrating into the mechanical areas of your HVAC system.



Figure 4

### 2. Mounting Unit:

• Secure the mounting plate to the air duct by first peeling the paper backing off the self-adhesive sealing ring affixed to the back side of the mounting plate (be sure the mating area of the duct surface is clean and dry). Refer to Figure 4.



Figure 5

 Insert probe into opening with the arrow indicator going in the same direction as the airflow of the HVAC unit. Once attached to duct, press firmly all around flange to ensure a proper seal. Refer to Figure 5.
 In some installations, it may be preferred to secure the unit with the provided screws via the three mounting holes located on the REME HALO® mounting plate.



Figure 6

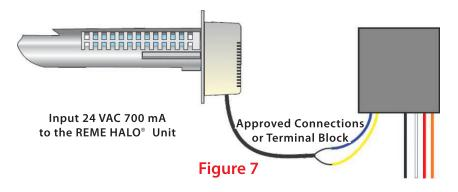
Once unit is secured, apply the foil sealing ring to ensure an airtight seal.
Remove the paper backing, center over unit, smooth and press firmly
over entire surface to ensure a good seal (make sure corresponding
sealing surface is clean and dry). Refer to Figure 6.

NOTE: BE SURE TO AFFIX CAUTION DECAL NEXT TO MOUNTED UNIT.

### 3. Electrical Connection:

- RGF® recommends for optimal performance and maximum cell life that the Guardian Air™ product line operates continuously. For wiring assistance, see installation instructions in this manual.
- The Guardian Air™ may be connected to any suitable 120, 208 or 240 VAC source with the supplied 40VA transformer. When installing multiple units on an HVAC system, it is recommended that a properly sized secondary 24 VAC transformer be utilized.
- When using a secondary transformer, ensure it is installed in accordance with all applicable local codes by a qualified installer.
- Use the provided wire splices for the electrical connections (ensure any connections used conform to local codes). Refer to figure 7 and the Wiring Color Code chart for the correct voltage connections.

### **Guardian Air REME HALO® Unit**



# REFER TO WIRING DIAGRAM ON TRANSFORMER





CAUTION: ENSURE THAT THE 24 VAC POWER SUPPLY THAT UNIT IS BEING CONNECTED TO IS CAPABLE OF SUPPLYING AT LEAST 700mA OF CURRENT FOR EACH GUARDIAN AIR™ BEING INSTALLED ON THE CIRCUIT.



### **REME HALO®** Output Adjustment


The REME HALO® has a unique feature which allows the adjustment of the AOP output by way of an adjustable shroud built into the REME Cell. By sliding the shroud apertures open or closed, the REME HALO® can be custom adjusted to the needs of a specific area.





1,000 -1,250 CFM - Fully closed

1,250 -1,750 CFM - 1/4 open




1,750 - 3,250 CFM - 1/2 open

3,250 - 4,875 CFM - 3/4 open



4,875 - 6,500 CFM - fully open



To adjust shroud, loosen small Philips head screw on bottom of shroud and slide to desired position. Tighten screw.

### Replacing REME HALO® Cell:





• Remove housing from unit by turning counterclockwise and pulling straight out of mounting plate.



• Once housing and cell are free from mounting plate, grasp cell and turn counterclockwise while pushing down to release cell from housing.

### Replacing REME HALO® Cell:



• Pull cell away from housing until lamp connector is visible.



- Firmly grip lamp connector and with a gentle rocking motion remove connector from cell pins.
- Replace with new REME HALO® Cell and reassemble unit.

### FAQ (Frequently Asked Questions):

# Is it OK to run the unit all the time, or is it better to cycle with the fan?

The Guardian Air™ unit treats your home when the HVAC unit fan is on. It is recommended to leave your fan on continually when possible to provide maximum benefit. However, cycling the unit on and off with the fan is acceptable, but be aware that excessive repeated cycling may degrade the useful life of the cell elements. RGF® recommends running the unit continuously.

# Can the unit be installed on the return air side of the HVAC?

The best location for your Guardian Air™ unit is in the plenum, just after the air handler. This allows for full distribution and extended air treatment. In situations where it is somehow impossible to locate the unit after the HVAC unit, it is acceptable to locate the Guardian Air™ unit before the HVAC unit; however, the high moisture content of the cooling coils, as well as the high temp of the heating coils, will reduce the effective treatment capacity of the unit.

# After two years my Guardian Air™ unit indicator light still glows, so it is still working right?

The indicator light does in fact let you know if the unit is operating or not. However, it does not indicate the relative output of the unit. The output of the unit reduces with time, and after two years of operation, it is recommended to change out the replaceable REME HALO® cell insert to maintain optimum effectiveness of the unit.

### FIVE YEAR LIMITED WARRANTY WITH TWO YEAR EXCHANGE POLICY

This warranty supersedes and replaces any warranty statements made orally by the Sales Person, Distributor, or Dealer, or contained in the written instructions or other brochures or informational documents related to this product.

Manufacturer warrants the new Guardian Air by RGF® unit to be free from defects in material and workmanship under normal use and service when operated and maintained in accordance with manufacturer's instructions for a period of five years (sixty months) from the original date of purchase (excludes PHI or REME HALO® cell). The PHI or REME HALO® cell included with the original unit is warranted to be free from defects in material and workmanship for a period of two years (24 months) from original purchase date. (For international orders, twelve (12) months parts only. Shipping not included).

For the two years (24 months), the manufacturer offers an immediate overthe-counter exchange for a demonstrated defective unit. The company making this exchange, and requesting credit for said unit is obligated to verify that the unit or cell is in fact defective. After the initial two year period (up to five years from original date of purchase), this warranty is limited to repairing or replacing the ballast found to its satisfaction to be so defective, excluding the PHI or REME HALO® cell included with original purchase. Hereafter, the unit will need to be returned to the manufacturer under a Returned Materials Authorization (RMA) for review and/or repair (if found defective). This warranty does not cover parts damaged by decomposition from chemical action or wear caused by abrasive materials, nor does it cover damage resulting from misuse, abuse, or any other than its intended use, accident, neglect, or from improper operation, maintenance, installation, modification, or adjustments.

## THERE ARE NO WARRANTIES WHICH EXTEND BEYOND THE DESCRIPTION ON THE FACE HEREOF.

NOTE: TO OBTAIN WARRANTY SERVICE AND RETURN AUTHORIZATION NUMBER, CONTACT YOUR SUPPLIER.

INCLUDE A COPY OF YOUR BILL OF SALE, INVOICE OR RECEIPT OF PURCHASE, WITH AN EXPLANATION OF THE PROBLEM OR DEFECT.







### **LIMITED WARRANTY COMMON QUESTIONS**

### How long is the warranty?

- Two (2) years for the cell from initial start up.
- Five (5) years for the ballast from initial start up.

### How do I contact the Manufacturer about my warranty, a question or complaint?

- Contact your local HVAC contractor.
- If they cannot answer the warranty question or complaint, you can contact the RGF Warranty Department.

# Are there any parts not covered by this warranty (that the manufacturer will not repair or replace)?

- Yes. Parts damaged by decomposition from chemical action, humidity, moisture, or wear caused by abrasive materials. It does not cover damage resulting from misuse, abuse, or any other use other than its intended use. This warranty does not cover accident, neglect, improper operation, maintenance, installation, modification or adjustments.
- Parts not made by Manufacturer.

# Steps to take when you have determined that your equipment is malfunctioning within the warranty period.

- Call your HVAC contractor and notify them of the problem or malfunction. (It may be a simple problem or oversight with a simple solution)
- If it is determined that a part is malfunctioning due to a defect, your HVAC contractor will repair or exchange the defective unit with a working replacement.
- Your HVAC contractor will repair or exchange the defective unit with a working replacement.

### **LIMITED WARRANTY COMMON QUESTIONS**

Things I should do to avoid problems or injuries when running my GUARDIAN AIR Equipment.

- Thoroughly read and understand all Operating Instructions, Warnings and Precautions before commencing application.
- Place unit in a dry area when possible.

### What service can I expect from my HVAC contractor?

- Your contractor will assist you with any problems or questions you may have.
- Sell you optional parts or equipment as needed.
- Assist you with any warranty claims.

### **Warranty Registration**

• Fill out enclosed warranty registration card and return to RGF.

### **RESIDENTIAL PRODUCTS**



With a REME HALO®Generator Advanced Oxidation System, micro-organisms can be reduced by over 99%. Gases, VOCs, odors and particulate (dust) can also be reduced significantly. Charged Advanced Oxidation Plasma will be carried throughout for a continuous purification process and a quick kill of newly introduced odors or microbials.



The Guardian Air QR+ by RGF® is designed to eliminate sick building syndrome risks by reducing odors, air pollutants, VOCs (chemical odors), smoke, mold, bacteria and viruses. The HVAC-PHI Cells® are easily mounted into air conditioning and heating system air ducts where most sick building problems start. When the HVAC system is in operation, the HVAC-PHI Cell® creates an Advanced Oxidation Process consisting of Hydro-peroxides, super oxide ions and hydroxide ions. All are friendly oxidizers.



The Plug in Plus provides bacteria, mold, odor and VOCs (chemical odors) reduction. The advantage of the Guardian Air Plug In is its ability to be used in any room and be completely inconspicuous. The Guardian Air Plug In plugs directly into a wall outlet and can be used with or without its internal fan. Because it has its own outlets as part of the unit, you do not lose the wall outlet. The Guardian Air Plug In is an air treatment system, not a filter.



The QUAD-DM<sup>TM</sup> Ion Generator for In-Duct HVAC units was developed to produce bi-polar ions in the conditioned space of homes and commercial buildings. This system has separated quad ion emitters for superior Bi-Polar ionization. The QUAD-DM<sup>TM</sup> reduces particulate, allergens, smoke, bacteria, viruses and mold spores. This unit is designed to be mounted in the HVAC air handler and installed using its no tools required magnetic mount for quick and easy installation. The QUAD-DM<sup>TM</sup> is a good air quality solution for the budget minded consumer.



The Mini Split HVAC-PHI Systems are easily mounted onto air conditioning unit without modification of the unit using hook and loop adhesive strips. The Mini Split incorporates its own pull out reusable copper/silver ionic germicidal electro static filter. When the HVAC system is in operation, the Mini Split HVAC-PHI Cell creates an Advanced Oxidation Process consisting of Hydro-peroxides, super oxide ions and hydroxide ions. All are friendly oxidizers. By friendly oxidizers, we mean oxidizers that revert back to oxygen and hydrogen after the oxidation of the pollutant.

### REME HALO® CELL by RGF® IN COMMERCINAL PRODUCTIONS



The PHI Package Unit by RGF® is designed specifically for N: NEVER LOOK DIRECTLY AT AN ILLUMINATED CELL feet to at-EVICE PRODUCES GERMICIDAL JUVILIGHT AND WILL HARING Installation as trouble free as possible. This 24V model connects directly into the control box of the HVAC unit. Now available

Your kit contains;ந் நிருந்தி இன்ற cells, which will handle package products

- Guardian Air REMIGHALO TO 12046 posi Perifeca dores il vero backed me ovinetie diplate
- Adhesive-backed/foll imbandtingentp.



ing screws The Rapid Recovery Unit is ideal for duct cleaning, hotel and dwarranty card motel rooms, suites and apartments. The RRU can be used to rapidiy and effectively treat many problem odor areas during maintenance and cleaning operations.



NOT MEETIN PHE LIGHT BY REED IS DESIGNED TO THE WORLD pdors, pir pollytants, LOGS (Enemical adors), smoke mold, bacteria and viruses. The unit is easily mounted into air conditioning and heating system air ducts where most sick building problems start. When the HVAC system is in operation, the Commercial PHI Unit creates an Advanced Oxidation Process consisting of Hydro-peroxides, super oxide ions, super INSTALLATION IN STRUCTION See ions. All are friendly oxidizers.

ะ **Meunting bคตาล**ional HVAC PHI Cell by RGF® is designed to eliminate sick building syndrome risks by reducing odors, harestonctivan, esses (EhénGearodion), Airí BREME dTA baciéria SWE ALEAST LANGUAGE AND ALEAST ALEAST ALEAST INTO A SECOND AND ALEAST AND ALE

in the air plenum justiafter the airahandling mpitickuride mesfesicte Figure 1 for clarificating problems start.

ttingeholes intacthaldysters recuired hib integonomended Guardian Airmithuitruitrideanxaxist.inghEXAGeair/Aerglitesh preventanytronstibledamages to tive HVASturithdautiagiste Occess dation Process consisting of Hydro-peroxides, super

oxide ions and hydroxide ions. All are friendly oxidizers.
When locating the unit, always allow for positioning near a suitable power source


 Once a suitable location is determined, position the Guardian Air™ REME HALO<sup>®M</sup> midway in your air duct. Make sure you have allowed enough room to accommodate the mounting plate when finalizing your mounting position.

### **About RGF**



### INNOVATION

Since 1985, RGF has maintained a steady flow of award-winning innovative purification products. RGF has been awarded national recognition as a recipient of the Inc./MCI Customer Service Award.



### **DESIGN**

Our R&D technical staff consists of the following specialists: Advanced oxidation, biological, mechanical, chemical, water treatment engineering, electrical, nuclear, fabrication, design, and environmental law. Our 3D printers give us rapid design ability.



### PATENTED TECHNOLOGY

RGF has been a leader in patented Environmental sanitation/purification technology and products for air, food and water.



### LAR

RGF maintains four fully equipped labs. R&D Mechanical, Electrical (UL approved), R&D Food and a wet lab.



### **MANUFACTURING**

RGF is a fully vertical manufacturer. Our 100,000 square foot facility has electrical/mechanical assembly, injection molding, assembly line, custom engineering, welding, painting, mold making, machining and marine fabrication



RGF'S SEVEN ACRE
ENVIRO-COMPOUND
LOCATED IN
RIVIERA BEACH
(PORT OF PALM BEACH
ENTERPRISE ZONE)